Update on Trade and Tariffs



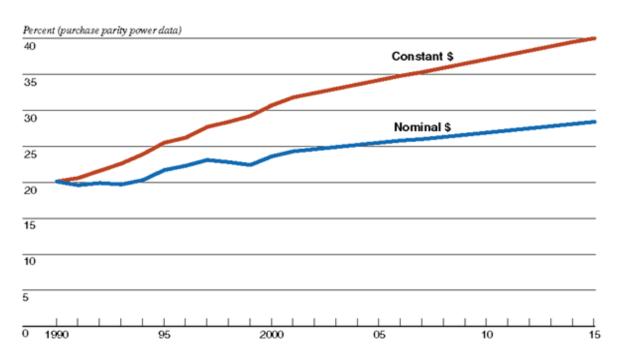
John Murphy
Senior Vice President for International Policy
July 16, 2019





Growth in Trade as a Share of Global GDP

World Trade as a Percentage of World GDP: 1990-2015



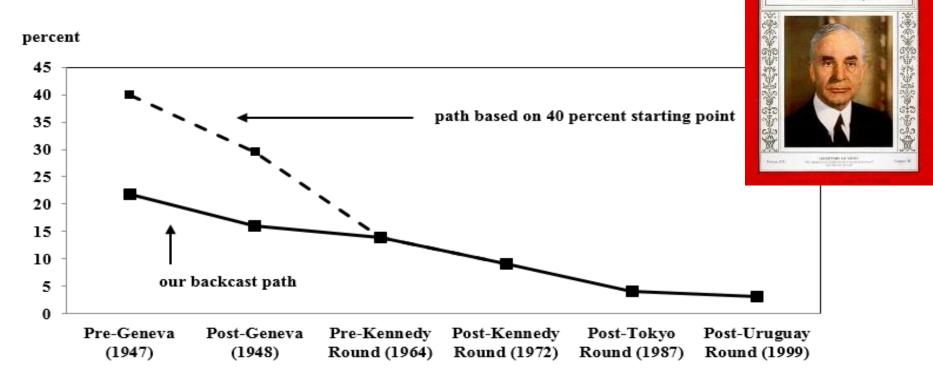
NOTE: The constant dollar curve departs from the nominal curve largely because of the fall in price of II-related traded goods in the 1990s and their expected price decline in the future.

Source: CIA's Long-Term Growth Model.



Cordell Hull and Tariff Cuts

Multilateral Trade Liberalization Since 1947



Malcom McLean and the Container



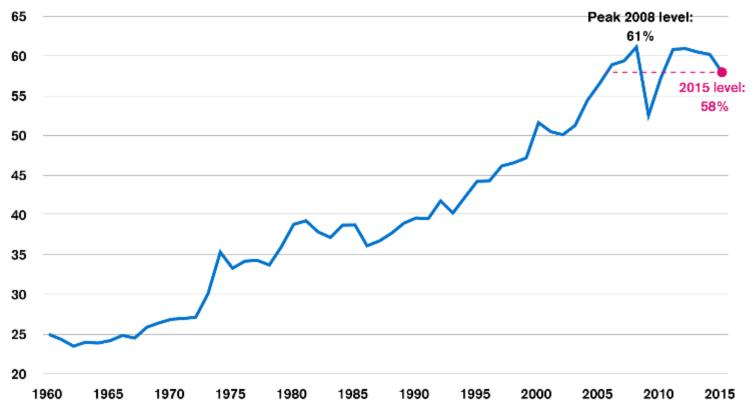
Tim Berners-Lee and the Web

Data traffic has been on the rise as digital trade grows'

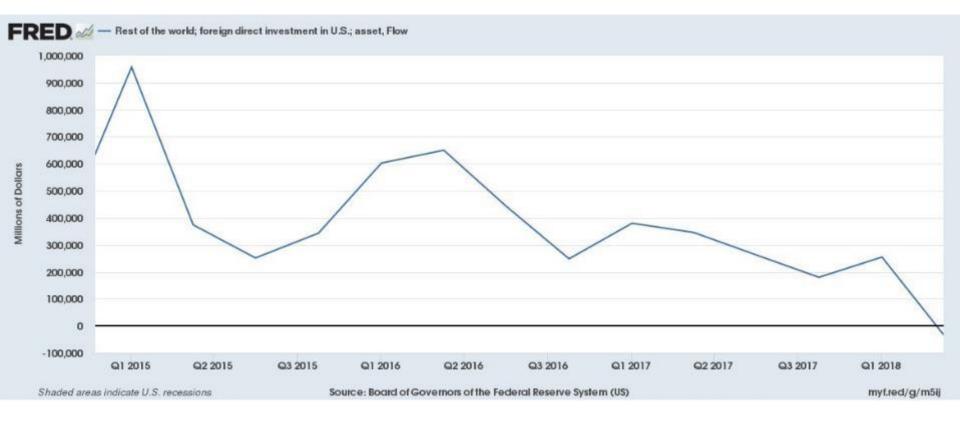
Global cross-border bandwidth (terabits per second)



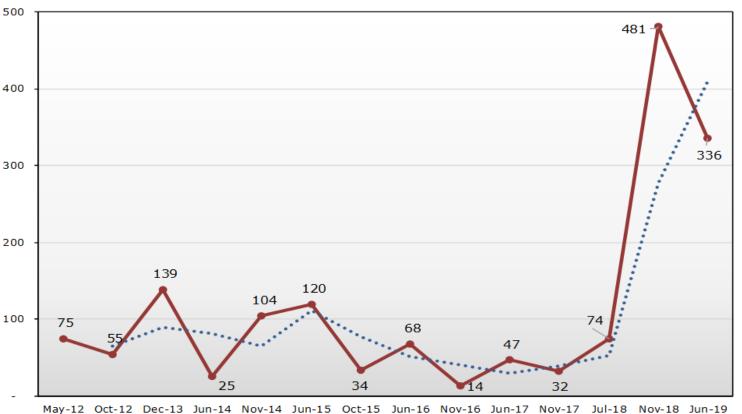
Peak Trade? Growth Stalls



Peak Trade? FDI Drops



Protectionism Spreads



Import-restrictive ······ Trendline (2-period moving average)



41 million

American jobs depend on trade

Choose a state to learn more

ALL STATES





98%

of American companies that export goods are small and medium-size businesses



6 million

manufacturing jobs depend on exports



3 in 5

voters want government to negotiate more trade deals



800,800

Wisconsin jobs supported by international trade

SOURCE

8,857

companies export goods from Wisconsin locations

SOURCE

87%

of Wisconsin exporters are small and medium-sized businesses

SOURCE

7,691

small and midsized exporters in Wisconsin

SOURCE

\$30.3 B

of goods and services exported from Wisconsin in 2014

SOURCE

55%

of Wisconsin exports went to Free Trade Agreement markets

SOURCE


90,000

workers employed by foreign firms invested in Wisconsin

SOURCE

TOP EXPORT MARKETS FOR WISCONSIN

Canada Mexico China Japan



Where is U.S. Trade Policy Headed?

"Man Controlling Trade"—in front of the FTC in Washington, D.C.

Presidential Views

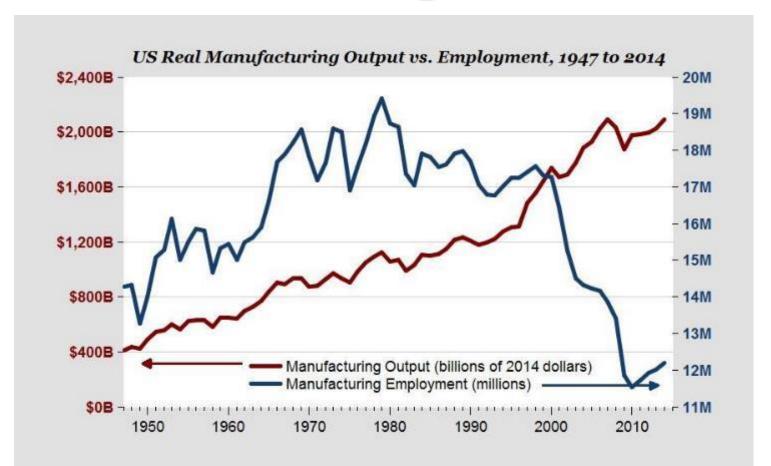
"With tough and fair agreements, international trade can be used to grow our economy, return millions of jobs to America's shores, and revitalize our nation's suffering communities."

—President Donald Trump

"The answer is to make sure globalization and trade are working for us, not against us... This is an opportunity to grow our economies and write the rules for trade in the 21st century."

—President Barack Obama

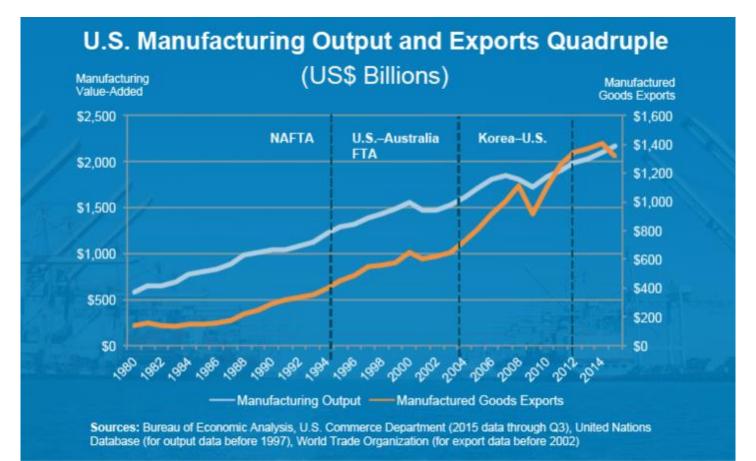
Manufacturing Concerns



Source:

NAM

Manufacturing Opportunity





USMCA: The Case for Approval

Preserve U.S. Trade Ties to Canada and Mexico

- Supports 12 million American jobs
- Tops the next 11 largest markets for manufactures
- Accounts for one-third of all U.S. agricultural exports
- Services exports have tripled in 25 years

Strengthen North American Trade

New rules on digital trade, intellectual property, etc.



USMCA: Issues of Contention

- √ Steel/aluminum tariffs
- ✓ Mexican labor law reform
- ✓ Mexican Congress approval
- Canadian Parliament approval
- ☐ "Enforcement"
- ☐ "Drug pricing"
- □ "Labor and the Environment"

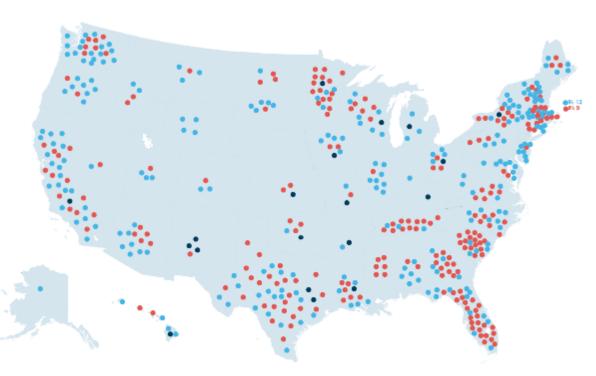
Tariffs on Mexico: A New Obstacle?

- 5% on June 10; ratchet up to 25% by October 1
- Mexico recently became the top U.S. trading partner
 - √ \$346 billion in imported goods from Mexico last year
 - √ Thus, it's a \$17 billion tax, rising to \$86 billion
- Manufacturing (autos), energy, retail, ag, transport
- Mobilization: Press, Congress, Legal



#USMCANOW | What We're Doing

- 540 mtgs with MoCs
 - 276 mtgs in DC
 - 264 mtgs in district
- 19 chamber fly-ins
- 262 chamber briefings
- 655 press hits
- 95 fact sheets
- 650 million impressions
- 400 in coalition





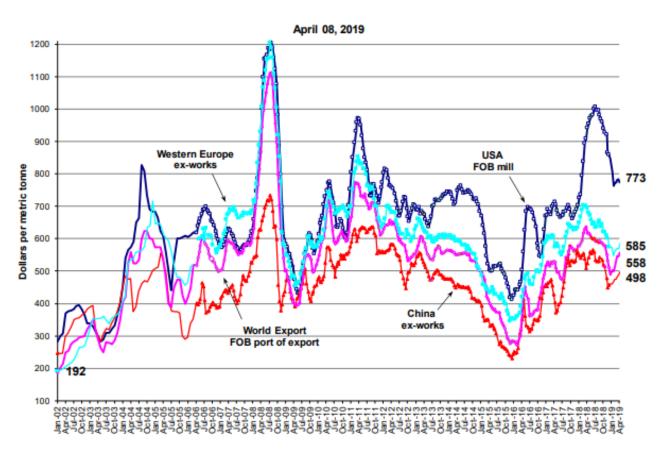
Sec. 232 Tariffs on Steel and Aluminum

- 25% on steel, 10% on aluminum
 - ✓ Quotas: Korea, Brazil, Argentina; Australia the exception
- Steel prices up ~40% since 1/1/18; recent decline
- Aluminum prices volatile, up 130% since 1/1/18

SteelBenchmarkerTM HRB Price

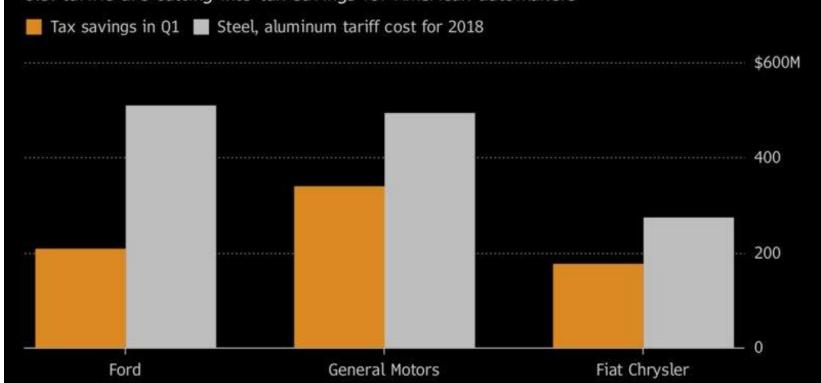
USA, China, Western Europe and World Export

(WSD's PriceTrack data, Jan. 2002 - March 2006; SteelBenchmarker data begins April 2006)





U.S. tariffs are cutting into tax savings for American automakers



Note: Calculations don't take into account other factors, such as depreciation, foreign tax credits or other one-time tax charges or benefits that can alter overall tax rate. Source: Bloomberg, Nomura

Bloomberg

Retaliation Against \$40B in U.S. Exports









Sec. 232 Tariffs on Autos, Auto Parts

- 25% tariff threatened
- \$350 billion in trade
- 700,000 U.S. jobs at risk
- United opposition from industry
- EU, Japan focus; mid-November action?



U.S.-China Trade Negotiations

- Broad agreement on diagnosis: Concerns about tech transfer, IP theft, subsidies, market access
- Broad opposition to tariffs as a remedy
 - √ 25% tariff on \$250 billion (July, August, Sept., June)
 - √ 25% tariff on another \$300 billion prepared, deferred

Cost of the U.S.-China Trade War

- ✓IIF: \$40 billion in U.S. exports lost due to retaliation (900 product categories collapse)
- ✓ Hit to heartland: Soybean sales collapse; farm bankruptcies reach new high (see next slide)

Grain Gloom

Markets tumble to lowest since 1977 as trade war rages

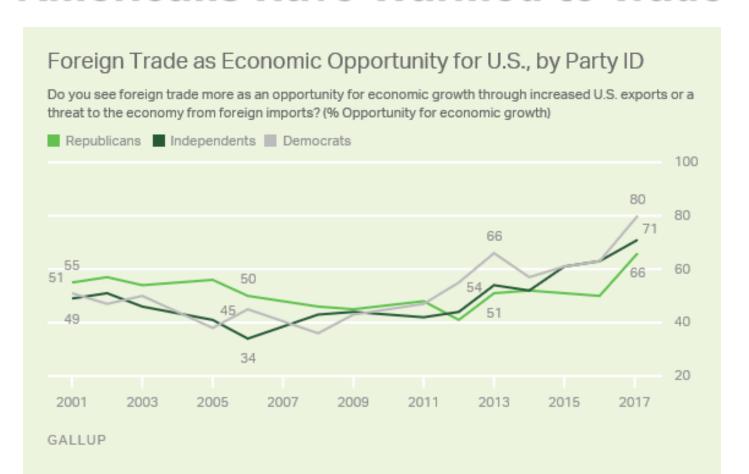


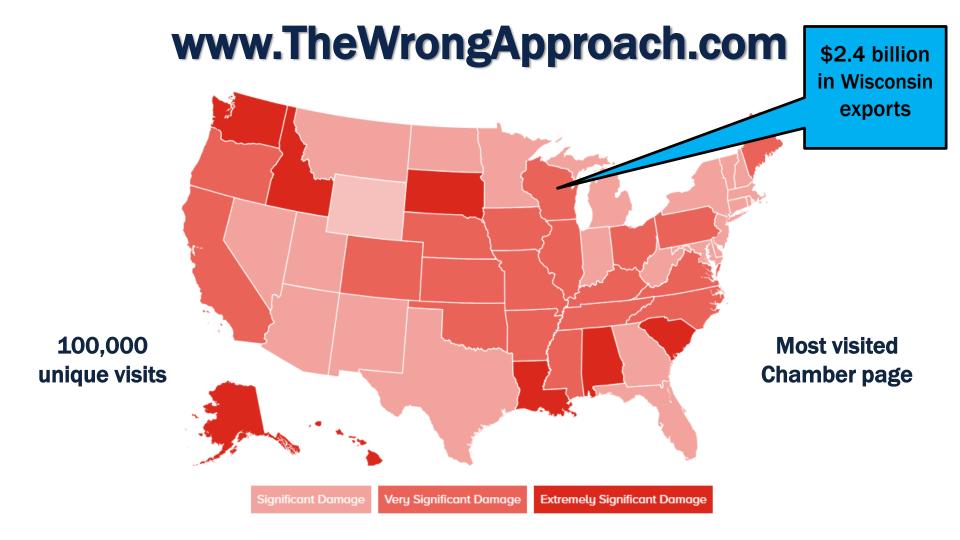
U.S.-China Trade Negotiations

- Forecast: No easy out
 - ✓ How will the agreement be enforced?
 - ✓ Will tariffs be rolled back?
 - ✓ Huawei?



Americans Have Warmed to Trade





USMCA COALITION

Objective: Congressional approval

- Congressional Outreach
- Grassroots
- Communications

Update on Trade and Tariffs



John Murphy
Senior Vice President for International Policy
July 16, 2019

